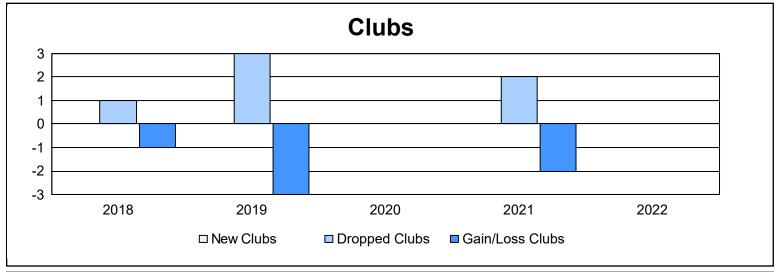
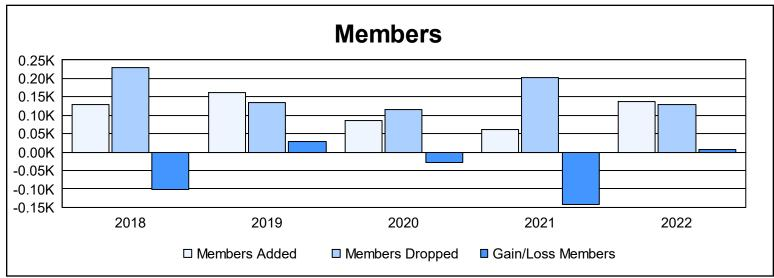
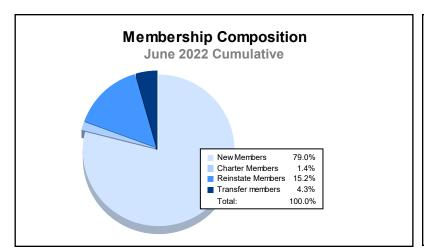
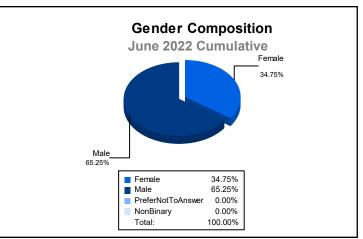
District 20 W As of June 2022 Cumulative

Year	New Clubs	Dropped Clubs	Gain/ Loss Clubs	New Members	Charter Members	Reinstate Members	Transfer Members	Total Member Added	Total Members Dropped	Gain/ Loss Members
2017-2018	0	1	-1	99	2	18	9	128	230	-102
2018-2019	0	3	-3	120	4	10	29	163	135	28
2019-2020	0	0	0	73	1	9	4	87	116	-29
2020-2021	0	2	-2	43	0	12	6	61	203	-142
2021-2022	0	0	0	109	2	21	6	138	130	8
Average	0	1	-1	89	2	14	11	115	163	-47









MBR0065 Page 2 of 2 4/10/2023 8:12:47AM